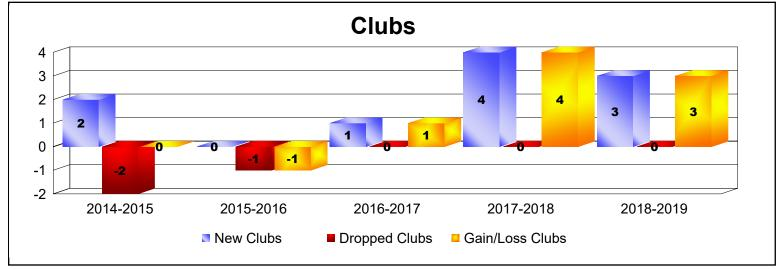
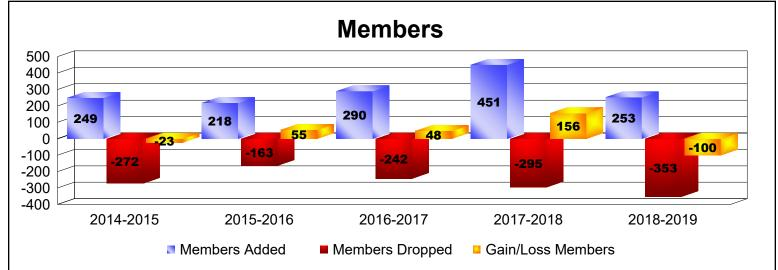
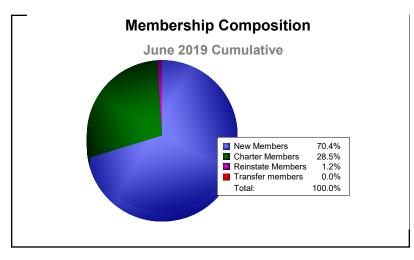
District D 4

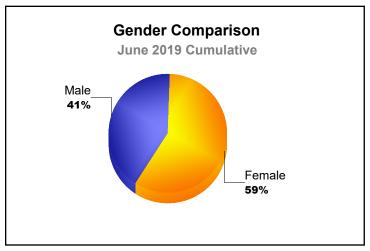
As of June 2019 Cumulative

Year	New Clubs	Dropped Clubs	Gain/ Loss Clubs	New Members	Charter Members	Reinstate Members	Transfer Members	Total Member Added	Total Members Dropped	Gain/ Loss Members
2014-2015	2	-2	0	177	58	6	8	249	-272	-23
2015-2016	0	-1	-1	206	0	5	7	218	-163	55
2016-2017	1	0	1	248	24	6	12	290	-242	48
2017-2018	4	0	4	315	120	5	11	451	-295	156
2018-2019	3	0	3	178	72	3	0	253	-353	-100
Average	2	-1	1	225	55	5	8	292	-265	27









MBR0065 Page 1 of 1 10/23/2019 1:29:18PM